# Dynamic energy storage systems | Flywheel VSS+DC

from 60 to 500 kVA

Voltage Support Solution

to ensure an autonomous static power supply

# Reliable power is essential to keep critical functions operational

- The Flywheel VSS+DC dynamic storage solution removes restrictions linked to traditional battery use.
- The Flywheel VSS+DC system provides a high level of availability for DELPHYS MP elite or DELPHYS MX elite Uninterruptible Power Supply units.

# Flywheel VSS+DC advantages

Dynamic energy storage technology with yet more technical advantages:

- outstanding reliability,
- · reduced maintenance,
- simplified maintenance:
- robust parts,
- vacuum pump suitable for life,
- long service life (> 20 years),
- lax. power in min. volume,
- less floor space < 0.5 m<sup>2</sup>,
- high efficiency 99.8 %,
- self-diagnostics,

- rapid recharging (configurable, up to 20 seconds),
- adjustable of voltage and current parameters,
- silent operation,
- simple operation,
- cabinet on castors for ease of installation,
- no load restrictions on ground,
- installation requiring no structural work,
- cable access via upper section,
- · simplified connections,
- · units coupled in parallel to increase power and back up-time,
- · access front maintenance,
- environmentally-friendly.



Your protection

- > Data center
- > Service sectors
- > Industry
- > Telecommunications
- > Medical applications





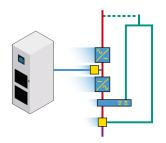




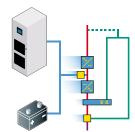
# Various configurations

Various solutions or combinations for meeting your requirements for electrical energy availability are possible depending on your operating constraints and technical environment.

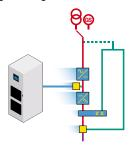
• Operation during power outages



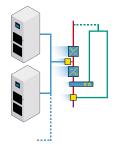
· Working with a battery



· Working with a generator unit



Working in parallel



# Flywheel VSS+DC works without the constraints of batteries

- Flywheel VSS+DC systems provide endusers with excellent results for very low operating costs.
- The Flywheel VSS+DC systems may be used in operating conditions where battery use is impossible; the system is unaffected by ambient temperatures.

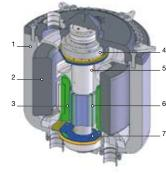
	Flywheel VSS+DC	Battery
Operating costs		
Energy consumption	very high efficiency	energy consumption to maintain, float charge
Maintenance	reduced	high
Ventilation - Air conditioning	not applicable	maintaining ambient temperature increases operating costs
Technical floor space	reduced	considerable, with ground loading constraints
Service life	high (> 20 years)	frequent replacements
Autonomy availability		
Reliability	high	need for constant monitoring
Knowledge of availability	continuous	actual backup time difficult to ascertain
Life cycle (number of discharges)	no impact on service life	reduces service life
Ambient temperature	no impact	reduced temperature range
Recharge time	very low reduced (100 % in about 7 minutes)	important (80 % in about 8 hours)

# **Technical data**

ELECTRICAL SPECIFICATIONS	1	
Nominal unit power	up to: 190 kW / 12.5 seconds	
Voltage (input / output)	600 V DC (adjustable)	
Output voltage control	± 1 % under static conditions	
Ripple factor	< 2 %	
Auxiliary voltage	110 / 230 V AC	
Auxiliary power	400 VA	
ENVIRONMENT		
Noise level (ISO3746)	< 45 dB	
Operating temperature	- 20 °C to + 50 °C	
Operating altitude	up to 3000 metres	
Conformity with standards	CEE 73 / 23 Low voltage directive, CEE 98 / 037 Machine directive, IEC / EC 60439-1, IEC / EN 60204-1 Machine safety, EN1127-1 Explosive atmospheres	
DIMENSIONS & WEIGHT		
Flywheel VSS+DC size (W x D x H)	630 x 230 x 1800 mm	

# Operating principle

- Using a very high-speed, rotating flywheel.
- Combined flywheel, shaft and generator.
- The rotating assembly is held up by electro magnetic, with no contact with other parts.
- A maintenance-free internal system vacuum annihilates friction.
- The flywheel-driven generator supplies energy to the UPS during a power failure, thus providing continuous power to the load.
- When mains power is restored, the flywheel takes as well as 7 minutes (configurable) to return to full speed.



1. Housing

VSS 007 /

- 2. Carbon-glassfibre flywheel
- 3. Stator windings
- 4. Upper magnetic bearing
- 5. Vacuum system
- 6. Rotor
- 7. Lower magnetic bearing

## Standard equipment

Control panel with LCD display.

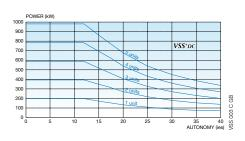
## Additional equipment

Air filter.

# Communication option

- Remote management via Data Collection Module (DCM).
- Dry contact interface.

# Autonomy versus power output



Flywheel VSS+DC weight



590 kg





